John Thompson's Easiest Piano Course

PART SIX

Copyright, MCMLVI, by The Willis Music Co. International Copyright Secured Printed in U. S. A.

Contents

	Page
FOREWORD	3
ALLA BREVE	
"The Midget Racer"	4
''Boogie Woogie''	6
FROM THE CLASSICS	
''Grandmother's Minuet'' (arr.) Grieg	8
TRIPLETS	
"Etude in Triplets"	10
TRIPLETS IN TWO-FOUR	
"The Ranger"	11
TRIPLETS IN THREE-FOUR	
"On the Village Green"	12
TRIPLETS IN FOUR-FOUR	
''Habanera'' from the Opera, C <i>armen</i> (arr.) Bizet	14
HARPSICHORD STYLE	
"Sonatina"	16
''Flower Song'' (arr.) Lange	18
WRIST STACCATO	
"When Johnny Comes Marching Home" (arr.) Gilmore	20
	21
THE DOTTED EIGHTH IN THREE-FOUR	

THE DOTTED EIGHTH IN FOUR-FOU "The School Band"	
MELODY IN INNER VOICE "The Lily Pond"	•
THE TRILL ''Bird Song''	
SYNCOPATION ''Jam Session''	
FROM THE CLASSICS ''Liebestraum No. 3'' (arr.)	
CROSS HAND "The Fountain"	•
CHORD STUDY ''Evening Harmonies''	
DESCRIPTIVE PIECE ''Hobgoblins''	
STUDY IN STYLE ''Gypsy Life''	
MARCH ''Semper Fidelis'' (arr.)	
FORMING MINOR SCALES	

Foreword

PART SIX introduces Alla Breve, the Triplet, Dotted Eighth Notes, Melody lying in the inner voices, the Trill, Syncopation and several pianistic figures which should be learned as a standard part of every player's technic because of their frequent recurrence in piano music.

The examples offer ample opportunity for review of both technical and musical points learned earlier in the Course and are designed to develop artistry and musicianship to a higher degree of attainment. Pieces calling for the use of Finger Legato, Wrist Staccato, Phrasing, Forearm Attack in Chord Playing, Scale Figures, Pedal, etc., will be found in logical order.

SUPPLEMENTARY MATERIAL

Since it is impossible to put into one book material to meet the needs of all its various users, it is expected that the teacher will assign whatever supplementary material is indicated by the individual pupil. This is particularly true in matters technical, where students show a wide variance.

The following books are suggested as being especially fitted for use as supplementary work for pupils in this grade.

John Thompson's SCALE SPELLER — A Writing Book for Home Work which teaches Major and Minor Scales in all forms. Also teaches Intervals.

John Thompson's FIFTY SECOND GRADE ETUDES — Etudes from Bertini, Czerny, Duvernoy, Heller, etc., carefully selected and adapted for use in Second Grade.

John Thompson's TUNEFUL TECHNIC — Technical figures from recognized masters of etude-writing have been taken and woven into or around well-known tunes — thus giving the pupil the benefit of the original exercise PLUS the pleasure of playing favorite airs.

John Thompson

Alla Breve

You have already learned that this sign (${f C}$) means four-four. That is, there will be four counts to each measure and one count to each quarter note.

But when you see the same sign used with a line through it like this (${f C}$), it is called alla breve and means there will be only TWO counts to the measure and one count to each HALF NOTE.

The alla breve sign does not change the rhythmical divisions in the least. It simply means the piece will be played twice as fast as though it were written in Four-Four and thus it would be uncomfortable to count or beat four times per measure. By cutting the counting in half (one count to each half note) it makes the piece sound as though it were written in Two-Four.



You will encounter many examples with the alla breve sign. When you do, learn them first in ordinary fourfour, then as speed develops, you can begin counting two to each measure — the first count falling on ONE and the second count on what would ordinarily be THREE, the third count.





Copyright, MCMLVI, by The Willis Music Co. International Copyright Secured Printed in U.S.A.












The following is a characteristic figure used often in BOOGIE WOOGIE. It cannot be called very musical but for some strange reason, many people seem to like it.

It is well to have a few such examples in your repertoire so that when you go to a party and are asked to play, you need not sit back in a corner just because your pieces for the most part are looked upon by some as being the "long-haired" type.

When learning it, practice it just as carefully as if it were a more conventional type of composition. You will at least get some excellent practice in passing over the left hand while the right hand plays chords both in 'block' and broken form.








6











Play this Minuet with light, staccato touch — being sure however to give plenty of resonance to the chords marked with the sostenuto sign, i.e., the little black line drawn over or under the chord. Be careful, too, to apply accents as marked. Keep the tempo rather strict throughout.

Edvard Grieg was born in Bergen, Norway in 1843. After studying in Germany, he returned to Norway and devoted himself to the cause of National Norwegian music. At his death in 1916, fifty-seven governments sent official representatives to attend his funeral.












8







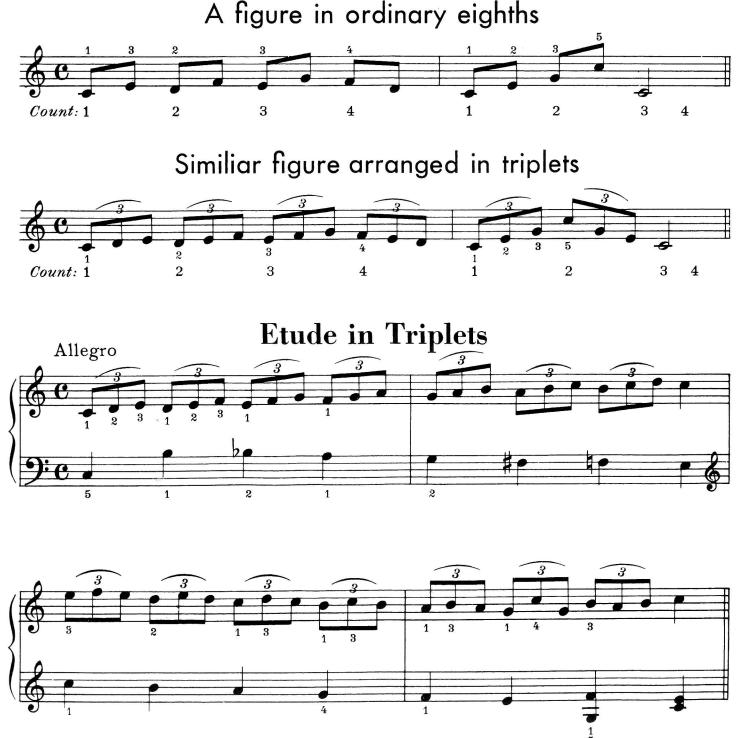


Triplets

TRIPLET is the name given to a group of THREE notes that are intended to be played in the time ordinarily given to TWO notes of equal value.

For instance: --- THREE eighth notes played in the time of TWO eighth notes,

THREE quarter notes played in the time of TWO quarter notes and so on.



Triplets in Two-Four



W.M.Co. 7373

Triplets in Three-Four

The following piece employs a Triplet figure which requires the passing under of the Thumb to make a connection with the rest of the Phrase.

This is a finger pattern often encountered in piano music and it should be learned and stored away along with scales, arpeggios and other figures that go into the making of a technical equipment.











W.M.Co. 7373








Pedal simile





Triplets in Four-Four


The following is an excerpt from the Opera "CARMEN," written by Georges Bizet, a French composer born in Paris, October 25, 1838.

Habanera is a Spanish dance which really dates back to Africa. It was first imported into Cuba by negro slaves, was later modified somewhat and found its way into Spain.

In this piece you will find several examples of a Triplet followed by two eighths. To perform this correctly, simply play three notes (evenly spaced) on the first count, and two notes (evenly spaced) on the second count.



Habanera


















W.M.Co. 737;